



- Designed for 315.00 MHz Transmitters
- Very Low Series Resistance
- Quartz Stability
- Surface-mount Ceramic Case
- Complies with Directive 2002/95/EC (RoHS)
- Tape and Reel Standard per ANSI/EIA-481
- Moisture Sensitivity Level: 1

The RO3073A-11 is a one-port surface-acoustic-wave (SAW) resonator packaged in a surface-mount ceramic case. It provides reliable, fundamental-mode quartz frequency stabilization of fixed-frequency transmitters operating at 315.00 MHz. The RO3073A-11 is designed specifically for remote-control and wireless security transmitter applications.

Absolute Maximum Ratings

Rating	Value	Units
CW RF Power Dissipation (See: Typical Test Circuit)	+0	dBm
DC Voltage Between Terminals (Observe ESD Precautions)	±30	VDC
Case Temperature	-40 to +85	°C
Soldering Temperature (10 seconds / 5 cycles maximum)	260	°C

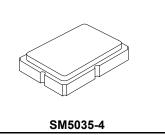
Characteristic		Sym	Notes	Minimum	Typical	Maximum	Units	
Center Frequency, +25 °C	Absolute Frequency	f _C		314.925		315.075	MHz	
	Tolerance from 315.00 MHz	Δf_{C}				±75	kHz	
Insertion Loss		IL			1.5	2.2	dB	
Quality Factor	Unloaded Q	Q _U			8000			
	50 Ω Loaded Q	QL			1300			
Temperature Stability	Turnover Temperature	Τ _Ο		10	25	40	°C	
	Turnover Frequency	f _O			f _C			
	Frequency Temperature Coefficient	FTC			0.032		ppm/°C ²	
Frequency Aging	Absolute Value during the First Year	f _A			≤10		ppm/yr	
DC Insulation Resistance between Any Two Terminals				1.0			MΩ	
RF Equivalent RLC Model	Motional Resistance	R _M			19.4		Ω	
	Motional Inductance	L _M			78.4		μH	
	Motional Capacitance	C _M			3.3		fF	
	Shunt Static Capacitance	C _O			4.1		pF	
Test Fixture Shunt Inductance		L _{TEST}			64.2		nH	
Lid Symbolization (YY = Year, WW = Week, S = Shift)		907, <u>YYWWS</u>						
Standard Reel Quantity	13 inch Reel Size	4000 pieces/reel						



- 1. The design, manufacturing process, and specifications of this device are subject to change.
- 2. US or International patents may apply.
- 3. RoHS compliant from the first date of manufacture.

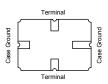
RO3073A-11

SAW Resonator



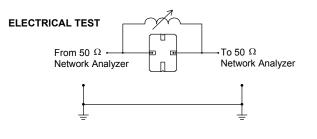
Electrical Connections

The SAW resonator is bidirectional and may be installed with either orientation. The two terminals are interchangeable and unnumbered. The callout NC indicates no internal connection. The NC pads assist with mechanical positioning and stability. External grounding of the NC pads is recommended to help reduce parasitic capacitance in the circuit.

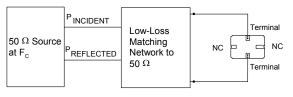


Typical Test Circuit

The test circuit inductor, L_{TEST} , is tuned to resonate with the static capacitance, C_0 , at F_C .



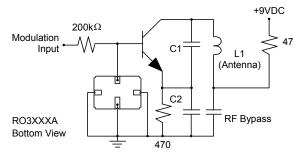
POWER TEST



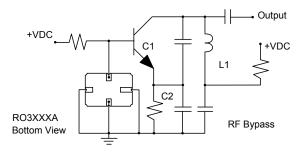
CW RF Power Dissipation = PINCIDENT - P REFLECTED

Typical Application Circuits

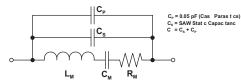
Typical Low-Power Transmitter Application



Typical Local Oscillator Applications

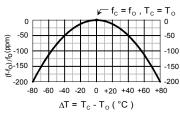


Equivalent RLC Model

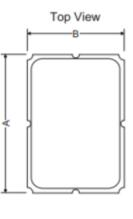


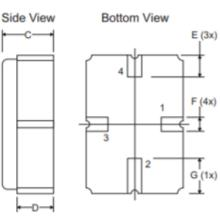
Temperature Characteristics

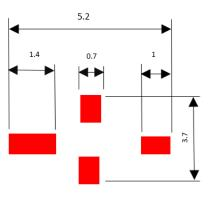
The curve shown on the right accounts for resonator contribution only and does not include LC component temperature contributions.



Case







PCB Foorprint

Dimensions	Millimeters			Inches			
Dimensions	Min	Nom	Мах	Min	Nom	Мах	
A	4.87	5.00	5.13	0.191	0.196	0.201	
В	3.37	3.50	3.63	0.132	0.137	0.142	
С	1.45	1.53	1.60	0.057	0.060	0.062	
D	1.35	1.43	1.50	0.040	0.057	0.059	
E	0.67	0.80	0.93	0.026	0.031	0.036	
F	0.37	0.50	0.63	0.014	0.019	0.024	
G	1.07	1.20	1.33	0.042	0.047	0.052	

Recommended Reflow Profile

- 1. Preheating shall be fixed at 150~180°C for 60~90 seconds.
- 2. Ascending time to preheating temperature 150°C shall be 30 seconds min.
- 3. Heating shall be fixed at 220°C for 50~80 seconds and at 260°C +0/-5°C peak (10 seconds).
- 4. Time: 5 times maximum.

