



- Ideal for 315 MHz Remote Control and Security Transmitters
- Very Low Series Resistance
- Quartz Stability
- Complies with Directive 2002/95/EC (RoHS)
- Tape and Reel Standard per ANSI/EIA-481
- Moisture Sensitivity Level:1
- AEC-Q200 Qualified

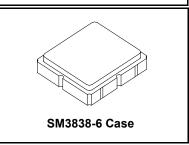
The RO3073C is a true one-port, surface-acoustic-wave (SAW) resonator in a surface-mount ceramic case. It provides reliable, fundamental-mode, quartz frequency stabilization of fixed-frequency transmitters operating at 315.0 MHz. This SAW is designed specifically for remote control and wireless security transmitters.

Absolute Maximum Ratings

Rating	Value	Units
Input Power Level	0	dBm
DC Voltage	12	VDC
Storage Temperature	-40 to +85	°C
Soldering Temperature, 10 seconds / 5 cycles maximum	260	°C

RO3073D

315.0 MHz SAW Resonator



Electrical Characteristics

Characteristic		Sym	Notes	Minimum	Typical	Maximu	Units
Frequency, +25 °C	Absolute Frequency	f _C		314.925		315.075	MHz
	Tolerance from 315.0 MHz	Δf _C				±75	kHz
Insertion Loss		IL			1.6	2.5	dB
Quality Factor	Unloaded Q	Q _U			7700		
	50 Ω Loaded Q	Q_L			1300		
Temperature Stability	Turnover Temperature	T _O		10	25	40	°C
	Turnover Frequency	f _O			f _C		
	Frequency Temperature Coefficient	FTC			0.032		ppm/°C ²
Frequency Aging	Absolute Value during the First Year	f _A			10		ppm/yr
DC Insulation Resistance between Any Two Terminals				1.0			MΩ
RF Equivalent RLC Model	Motional Resistance	R_{M}			20.6	29	Ω
	Motional Inductance	L _M			80.0		μH
	Motional Capacitance	C _M			3.2		fF
	Shunt Static Capacitance	Co			3.94		pF
Test Fixture Shunt Inductance		L _{TEST}			64.7		nH
Lid Symbolization: Y = Year, WW = Week, S = Shift				705,	<u>YWWS</u>	1	
Standard Reel Quantity	Reel Size 7 Inch	500 Pieces / Reel					
Reel Size 13 Inch				3000 P	Pieces / Reel		

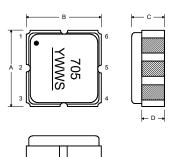
CAUTION: Electrostatic Sensitive Device. Observe precautions for handling. NOTES:

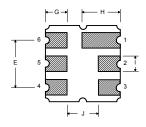
- 1. The design, manufacturing process, and specifications of this device are subject to change.
- 2. US or International patents may apply.
- 3. RoHS compliant from the first date of manufacture.

Electrical Connections


The SAW resonator is bidirectional and may be installed with either orientation. The two terminals are interchangeable and unnumbered. The callout NC indicates no internal connection. The NC pads assist with mechanical positioning and stability. External grounding of the NC pads is recommended to help reduce parasitic capacitance in the circuit.

Pin	Connection			
1	NC			
2	Terminal			
3	NC			
4	NC			
5	Terminal			
6	NC			



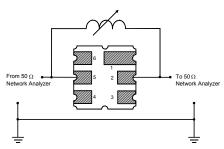


Dimension	mm		Inches			
	Min	Nom	Max	Min	Nom	Max
Α	3.60	3.80	4.0	0.14	0.15	0.16
В	3.60	3.80	4.0	0.14	0.15	0.16
С	1.00	1.20	1.40	0.04	0.05	0.055
D	0.95	1.10	1.25	0.037	0.043	0.05
E	2.39	2.54	2.69	0.090	0.10	0.110
G	0.90	1.0	1.10	0.035	0.04	0.043
Н	1.90	2.0	2.10	0.75	0.08	0.83
ı	0.50	0.6	0.70	0.020	0.024	0.028
J	1.70	1.8	1.90	0.067	0.07	0.075

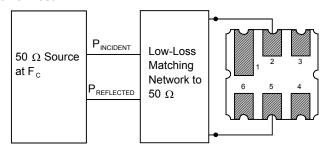


Typical Test Circuit

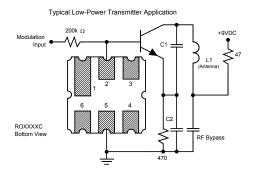
The test circuit inductor, L_{TEST} , is tuned to resonate with the static capacitance, C_{O} , at F_{C} .

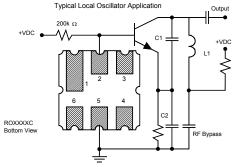


Power Test

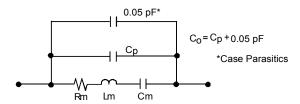


Typical Application Circuits



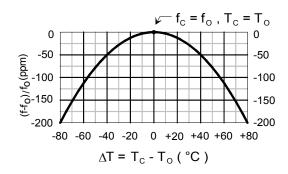


Equivalent RLC Model



Temperature Characteristics

The curve shown on the right accounts for resonator contribution only and does not include LC component temperature contributions.



Recommended Reflow Profile

- 1. Preheating shall be fixed at 150~180°C for 60~90 seconds.
- 2. Ascending time to preheating temperature 150°C shall be 30 seconds min.
- 3. Heating shall be fixed at 220°C for 50~80 seconds and at 260°C +0/-5°C peak (10 seconds).
- 4. Time: 5 times maximum.

