



- Designed for European 433.42 MHz Remote Control and Security Transmitters
- · Very Low Series Resistance
- Quartz Stability
- Complies with Directive 2002/95/EC (RoHS)
- Tape and Reel Standard per ANSI/EIA-481
- Moisture Sensitivity Level: 1
- AEC-Q200 Qualified

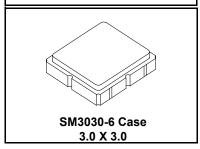
The RO3112E is a true one-port, surface-acoustic-wave (SAW) resonator in a surface-mount ceramic case. It provides reliable, fundamental-mode, quartz frequency stabilization of fixed-frequency transmitters operating at 433.42 MHz. This SAW is designed specifically for remote control and wireless security transmitters operating in Europe under ETSI I-ETS 300 220.

#### **Absolute Maximum Ratings**

Absolute maximum ratings					
Rating	Value	Units			
Input Power Level	0	dBm			
DC Voltage	12	VDC			
Storage Temperature Range	-40 to +85	°C			
Operating Temperature Range	-40 to +85	°C			
Soldering Temperature (10 seconds / 5 cycles maximum)	260	°C			

### **RO3112E**

## 433.42 MHz SAW Resonator



#### **Electrical Characteristics**

Characteristic			Notes	Minimum	Typical	Maximum	Units
Center Frequency, +25 °C	Absolute Frequency	f <sub>C</sub>		433.345		433.495	MHz
	Tolerance from 433.42 MHz	$\Delta f_{C}$				±75	kHz
Insertion Loss		IL			1.2	2.5	dB
Quality Factor	Unloaded Q	Q <sub>U</sub>			8400		
	50 Ω Loaded Q	$Q_L$			1000		
Temperature Stability	Turnover Temperature	T <sub>O</sub>		10	25	35	°C
	Turnover Frequency	f <sub>O</sub>			f <sub>C</sub>		
	Frequency Temperature Coefficient	FTC			0.032		ppm/°C <sup>2</sup>
Frequency Aging	Absolute Value during the First Year	f <sub>A</sub>			≤10		ppm/yr
DC Insulation Resistance between Any Two Terminals				1.0			MΩ
RF Equivalent RLC Model	Motional Resistance	$R_{M}$			14.0		Ω
	Motional Inductance	L <sub>M</sub>			43.4		μH
	Motional Capacitance	C <sub>M</sub>			3.3		fF
	Shunt Static Capacitance	Co			3.7		pF
Test Fixture Shunt Inductance		L <sub>TEST</sub>			36.5		nH
Lid Symbolization (Y = Year, WW = Week, S = Shift)			684, <u>YW</u>	/WS		•	•
Standard Reel Quantity	Reel Size 7 Inch			500 Pieces/Reel 3000 Pieces/Reel			
	Reel Size 13 Inch						

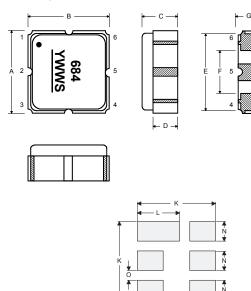
# CAUTION: Electrostatic Sensitive Device. Observe precautions for handling. NOTES:

- 1. The design, manufacturing process, and specifications of this device are subject to change.
- 2. US or International patents may apply.
- 3. RoHS compliant from the first date of manufacture.

#### **Electrical Connections**

The SAW resonator is bidirectional and may be installed with either orientation. The two terminals are interchangeable and unnumbered. The callout NC indicates no internal connection. The NC pads assist with mechanical positioning and stability. External grounding of the NC pads is recommended to help reduce parasitic capacitance in the circuit.

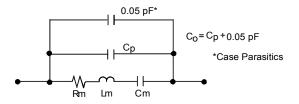
Pin	Connection
1	NC
2	Terminal
3	NC
4	NC
5	Terminal
6	NC



#### **Case and Typical PCB Land Dimensions**

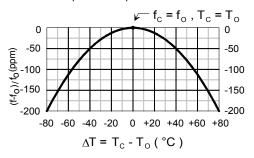
Ref	mm			Inches		
	Min	Nom	Max	Min	Nom	Max
Α	2.87	3.00	3.13	0.113	0.118	0.123
В	2.87	3.00	3.13	0.113	0.118	0.123
С	1.12	1.25	1.38	0.044	0.049	0.054
D	0.77	0.90	1.03	0.030	0.035	0.040
E	2.67	2.80	2.93	0.105	0.110	0.115
F	1.47	1.60	1.73	0.058	0.063	0.068
G	0.72	0.85	0.98	0.028	0.033	0.038
Н	1.37	1.50	1.63	0.054	0.059	0.064
ı	0.47	0.60	0.73	0.019	0.024	0.029
J	1.17	1.30	1.43	0.046	0.051	0.056
K		3.20			0.126	
L		1.70			0.067	
М		1.05			0.041	
N		0.81			0.032	
0		0.38			0.015	

#### **Equivalent RLC Model**



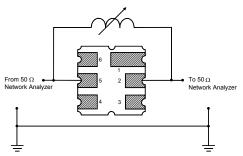
#### **Temperature Characteristics**

The curve shown accounts for resonator contribution only and does not include external LC component temperature effects.

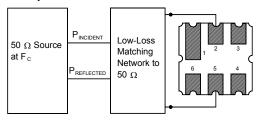


#### **Characterization Test Circuit**

Inductor  $L_{TEST}$  is tuned to resonate with the static capacitance,  $C_{O}$ , at  $F_{C}$ .

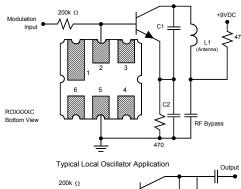


#### **Power Dissipation Test**



#### **Example Application Circuits**

Typical Low-Power Transmitter Application



#### **Recommended Reflow Profile**

- 1. Preheating shall be fixed at 150~180°C for 60~90 seconds.
- 2. Ascending time to preheating temperature 150°C shall be 30 seconds min.
- 3. Heating shall be fixed at 220°C for 50~80 seconds and at 260°C +0/-5°C peak (10 seconds).
- 4. Time: 5 times maximum.

