



- Ideal for European 868.35 MHz Transmitters
- · Very Low Series Resistance
- · Quartz Stability
- Complies with Directive 2002/95/EC (RoHS)
- Tape and Reel Standard per ANSI/EIA-481
- Moisture Sensitivity Level: 1
- AEC-Q200 Qualified

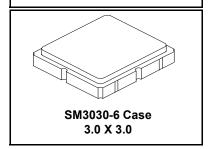
The RO3164E is a true one-port, surface-acoustic-wave (SAW) resonator in a surface-mount ceramic case. It provides reliable, fundamental-mode, quartz frequency stabilization of fixed-frequency transmitters operating at 868.35 MHz. This SAW is designed specifically for remote-control and wireless security transmitters operating under ETSI-ETS 300 220 in Europe and under FTZ 17 TR 2100 in Germany.

Absolute Maximum Ratings

Absolute maximum ratings				
Rating	Value	Units		
Input Power Level	0	dBm		
DC Voltage	12	VDC		
Storage Temperature	-40 to +125	°C		
Operating Temperature Range	-40 to +125	°C		
Soldering Temperature	+260	°C		

RO3164E

868.35 MHz SAW Resonator



Electrical Characteristics

Characteristic		Sym	Notes	Minimum	Typical	Maximum	Units
Frequency (+25 °C) Nominal Frequency				868.150		868.550	
		f _C					MHz
Tolerance from 868.35 MHz						±200	
		Δf _C					kHz
Insertion Loss		IL			1.3	2.0	dB
Quality Factor	Unloaded Q	Q _U			7200		
	50 Ω Loaded Q	Q_L			975		
Temperature Stability	Turnover Temperature	T _O		10	25	40	°C
	Turnover Frequency	f _O			f _C		kHz
	Frequency Temperature Coefficient	FTC			0.032		ppm/°C ²
Frequency Aging	Absolute Value during the First Year	fA			<±10		ppm/yr
DC Insulation Resistance between Any Two Terminals				1.0			MΩ
RF Equivalent RLC Model	Motional Resistance	R_{M}			16		Ω
	Motional Inductance	L_M			20		μH
	Motional Capacitance	C_{M}			1.7		fF
	Shunt Static Capacitance	Co			1.6		pF
Test Fixture Shunt Inductance		L _{TEST}			20		nH
Lid Symbolization (Y = Year, WW = Week, S = Shift)				686	, <u>YWWS</u>		
Standard Reel Quantity	Reel Size 7 Inch		500 Pieces / Reel				
	Reel Size 13 Inch	3000 Pieces / Reel					




▲ CAUTION: Electrostatic Sensitive Device. Observe precautions for handling. NOTES:

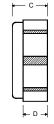
- 1. The design, manufacturing process, and specifications of this device are subject to change.
- 2. US or International patents may apply.
- 3. RoHS compliant from the first date of manufacture.

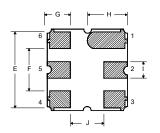
Electrical Connections

The SAW resonator is bidirectional and may be installed with either orientation. The two terminals are interchangeable and unnumbered. The callout NC indicates no internal connection. The NC pads assist with mechanical positioning and stability. External grounding of the NC pads is recommended to help reduce parasitic capacitance in the circuit.

Pin	Connection		
1	NC		
2	Terminal		
3	NC		
4	NC		
5	Terminal		
6	NC		









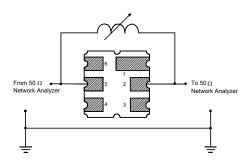
Case Dimensions

Dimension	mm			Inches		
	Min	Nom	Max	Min	Nom	Max
Α	2.87	3.0	3.13	0.113	0.118	0.123
В	2.87	3.0	3.13	0.113	0.118	0.123
С	1.12	1.25	1.38	0.044	0.049	0.054
D	0.77	0.90	1.03	0.030	0.035	0.040
E	2.67	2.80	2.93	0.105	0.110	0.115
F	1.47	1.6	1.73	0.058	0.063	0.068
G	0.72	0.85	0.98	0.028	0.033	0.038
Н	1.37	1.5	1.63	0.054	0.059	0.064
I	0.47	0.60	0.73	0.019	0.024	0.029
J	1.17	1.30	1.43	0.046	0.051	0.056

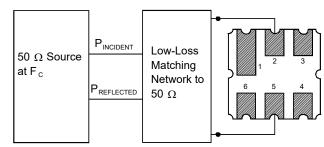
Typical Test Circuit

The test circuit inductor, $\rm L_{TEST},$ is tuned to resonate with the static capacitance, $\rm C_O,$ at $\rm F_C.$

Electrical Test

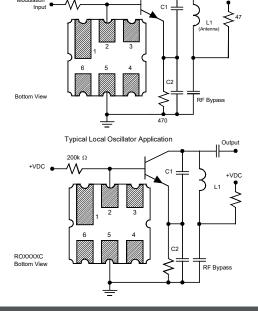


Power Test

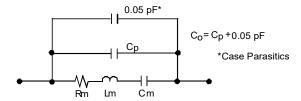


Typical Application Circuits

Typical Low-Power Transmitter Application

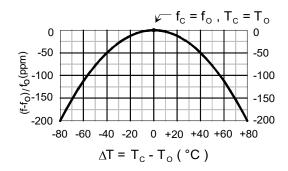


Equivalent LC Model



Temperature Characteristics

The curve shown on the right accounts for resonator contribution only and does not include LC component temperature contributions.



Recommended Reflow Profile

- 1. Preheating shall be fixed at 150~180°C for 60~90 seconds.
- 2. Ascending time to preheating temperature 150°C shall be 30 seconds min.
- 3. Heating shall be fixed at 220°C for 50~80 seconds and at 260°C +0/-5°C peak (10 seconds).
- 4. Time: 5 times maximum.

